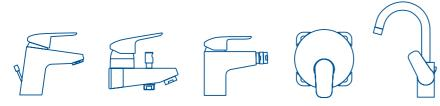




CERAFLEX®

The smart choice for reliable fittings

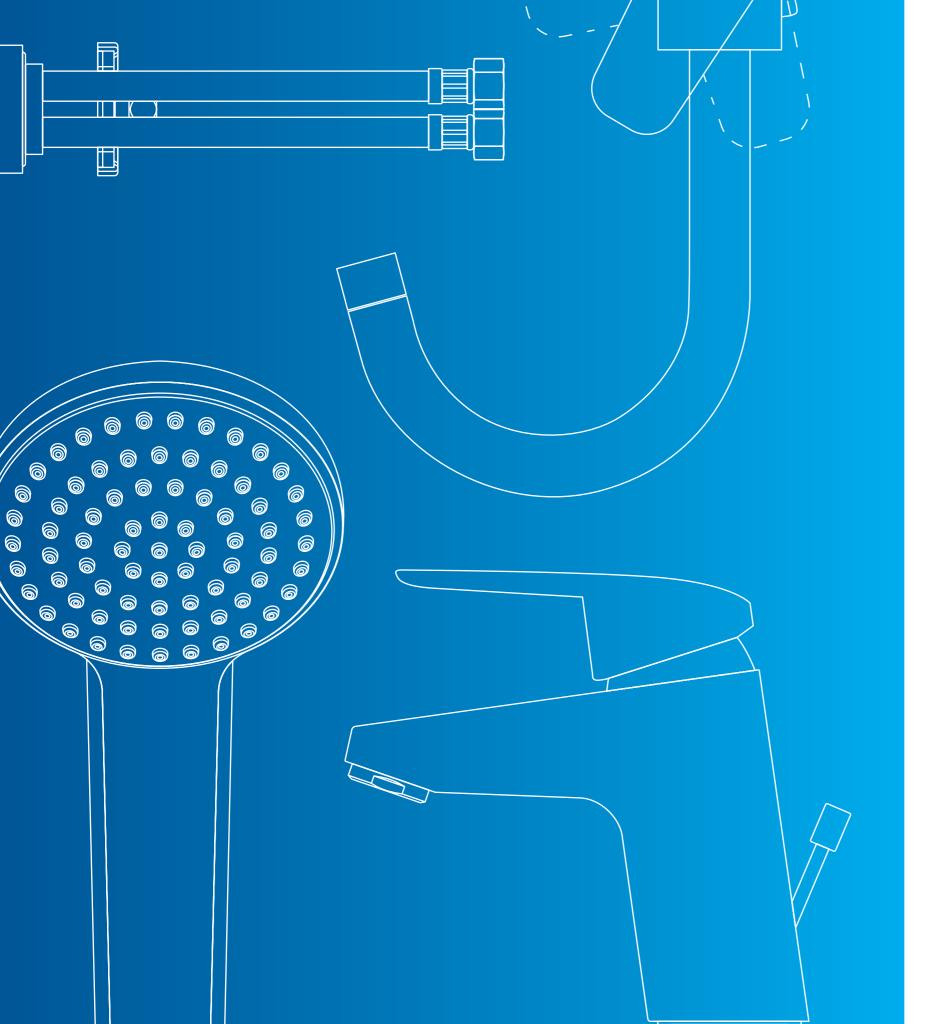












CONTENTS

Swipe through the presentation from left or right, or use the navigational arrows or section numbers to move through the PDF.

GREAT FOR CUSTOMERS. SIMPLE FOR YOU.	_
DECADES OF NEW STANDARDS	_
STYLE SIMPLICITY AND SAVINGS	_
PRODUCT OVERVIEW	_
EASY INSTALLATION	_
TECHNICAL INFO	<u></u>
WARRANTY	_



GREAT FOR YOUR CUSTOMERS. SIMPLE FOR YOU.

At Ideal Standard we believe it's important to get the balance right between easy installation and total customer satisfaction.

Our new Ceraflex® range of fittings shows our expertise at work.

Combining innovative technologies with smart new designs, these highly reliable solutions will enable your customers to save money over the years to come.

With its simple yet modern lines, Ceraflex® is designed to complement any bathroom or kitchen, although the big difference is what's inside.

At the heart of Ceraflex® is our brand new ceramic cartridge, FirmaFlow™. Our best cartridge ever, it delivers substantial cost savings because it conserves energy, saves water and lasts almost twice as long as the industry standard.

So your customers can enjoy attractive, efficient fittings that work smoothly and save them money, and you can save valuable time during installation.



DECADES OF NEW STANDARDS

1950s

In 1957, Ideal Standard forms out of American Standard as the European side of the business finds success in new markets.



1960s

The invention of the Ceramic Disc Cartridge in 1969 marks a new standard in tap innovation and environmental responsibility and leads the way for Ceraflex® to set the new benchmark in bathroom hygiene.



1980s

The first rimless bowl introduces a new level of efficiency and cleanliness to sites such as hospitals, where hygiene counts on a communal scale.



2000s

Aquablade® technology is the biggest innovation since the flush toilet of the 19th century. In 2015, Aquablade® opens new possibilities in toilet aesthetics, water efficiency and cleanliness.



With a heritage that stretches back to the early 1900s, Ideal Standard is today a successful business with over 10,000 employees and a presence in 30 countries.

Styles and technologies have evolved dramatically since our earliest days, but one thing has remained constant. That's our commitment to putting the customer at the heart of everything we do.

Our innovative spirit and world-class design enables customers to create beautiful bathrooms and kitchens – whether that's in a residential, commercial or industrial setting.

The Ideal Standard range encompasses high-quality ceramic sanitary ware, taps and showering systems, bathing and wellness solutions, as well as furniture and accessories.

The Ceraflex® range of taps and shower fittings draws on over 100 years of experience at the forefront of bathroom and kitchen design.

FirmaFlowTM, our latest cartridge inside the Ceraflex[®] fittings, is our slimmest yet. And that means the range is the ideal choice for a whole range of settings.

Whatever your customer's project, Ceraflex® offers a smart solution that looks great, performs flawlessly – and also saves money in the long term.

Every plumber knows the problem of centring a mixer into a basin tap hole. With the EasyFix system, Ceraflex® can be fitted and maintained easily, without leakage or limescale.





A portfolio of reliable solutions for your bathrooms and kitchens

Tech Info

OVERVIEW



Warranty

We manufacture our products in Europe using only the highest quality materials to achieve exceptional levels of reliability. For extra peace of mind, all Ceraflex® taps and mixers also come with a '5 YEAR WARRANTY AS STANDARD'.

Click here to learn more about warranties \sum





BASINS



Basin mixer with & without pop-up waste



Basin mixer with pop-up waste & BlueStart® technology



Basin mixer grande with & without pop-up waste



Basin mixer grande Basin mixer with with pop-up waste & BlueStart® technology



pop-up waste & tubular spout



Basin mixer wall-mounted

SHOWER



Shower mixer wall-mounted



Shower mixer wall-mounted



Shower mixer built-in Kit 2



Shower mixer new built-in Kit 1 + Kit 2 wallmounted



OVERVIEW



Warranty

We manufacture our products in Europe using only the highest quality materials to achieve exceptional levels of reliability. For extra peace of mind, all Ceraflex® taps and mixers also come with a '5 YEAR WARRANTY AS STANDARD'.

Click here to learn more about warranties



KITCHEN



Kitchen mixer with high tubular spout



Kitchen mixer wall-mounted



□ BIDET

Bidet mixer with pop-up waste

BATH & SHOWER



Bath & shower mixer built-in Kit 2 wall-mounted EasyBox



Bath & shower mixer builtin Kit 1 + Kit 2 wall-mounted EasyBox



Bath & shower mixer wall-mounted



Bath & shower mixer wall-mounted



Bath & shower mixer wall-mounted



Bath & shower mixer exposed



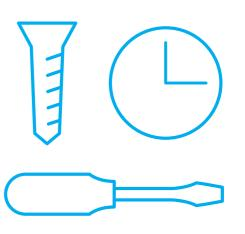


EASY INSTALLATION - SAVE 30% OF INSTALLATION TIME

Ceraflex® uses the EasyFix system. A single stainless-steel bolt secures and centres the mixer automatically, so installation couldn't be easier. All components also come pre-assembled to save you time.

Wall-mounted showers use our proprietary fixing bracket. This is mounted on to the wall, rather than inside it, which greatly reduces installation time, and allows easy access for maintenance.

Ceraflex® is also designed to fit and match many different ceramics from Ideal Standard.



IT'S CALLED EASYFIX FOR A REASON

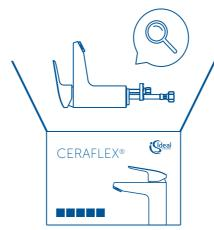
1.

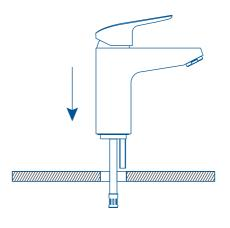
Take out the fitting from the box and check it's complete according to manufacturing specification.

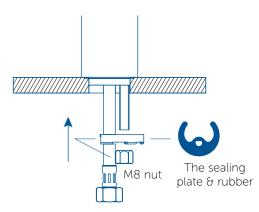
Place the fitting above the basin, with the flexible hoses through the installation hole.

3

Mount the sealing plate and rubber over the fitting's stud and tighten the M8 nut with an appropriate torque and the fitting will be fixed and stable.









LONG-TERM SAVINGS FOR YOUR CUSTOMERS

1.

Longer lasting quality

Engineered and manufactured in Germany, our new ceramic cartridge, FirmaFlow™, is the best we've ever made. And that's saying something, because we invented them.

The design is slimmer, and more durable too. Every part has been manufactured for purpose, so each is a perfect fit.

The cartridge housing has been upgraded to a new, high-performance plastic. It lasts longer because it's tougher, resistant to 95 degrees rather than the standard 80 degrees.

The ceramic discs in the cartridge have been refined to deliver the best possible sealing, while maintaining sensitivity in the controls.

The levers have been enhanced with metal pivots that guarantee a perfect fit, even over a lifetime of use. And the water flow function is now forged of stainless steel, rather than plastic, for increased durability.

The result is a cartridge that will last nearly twice as long as the industry standard – 500,000 cycles, compared to the standard 300,000 cycles – giving you 10 to 15 years of regular daily use.













Did you know?

In the 1960s, we revolutionised water management in the bathroom with the invention of the Ceramic Disc Cartridge.



LONG-TERM SAVINGS FOR YOUR CUSTOMERS

2.

Water savings

Ceraflex® saves water too. It uses improved CLICK technology, with a mechanical stop that limits water flow to just what's needed for washing hands – five litres/minute, rather than the usual nine. Over time this can mean a major saving for hotels and offices.

Water flow is also more efficient now. The flow remains highly consistent, even when the temperature is adjusted in either direction.



BlueStart® energy saving

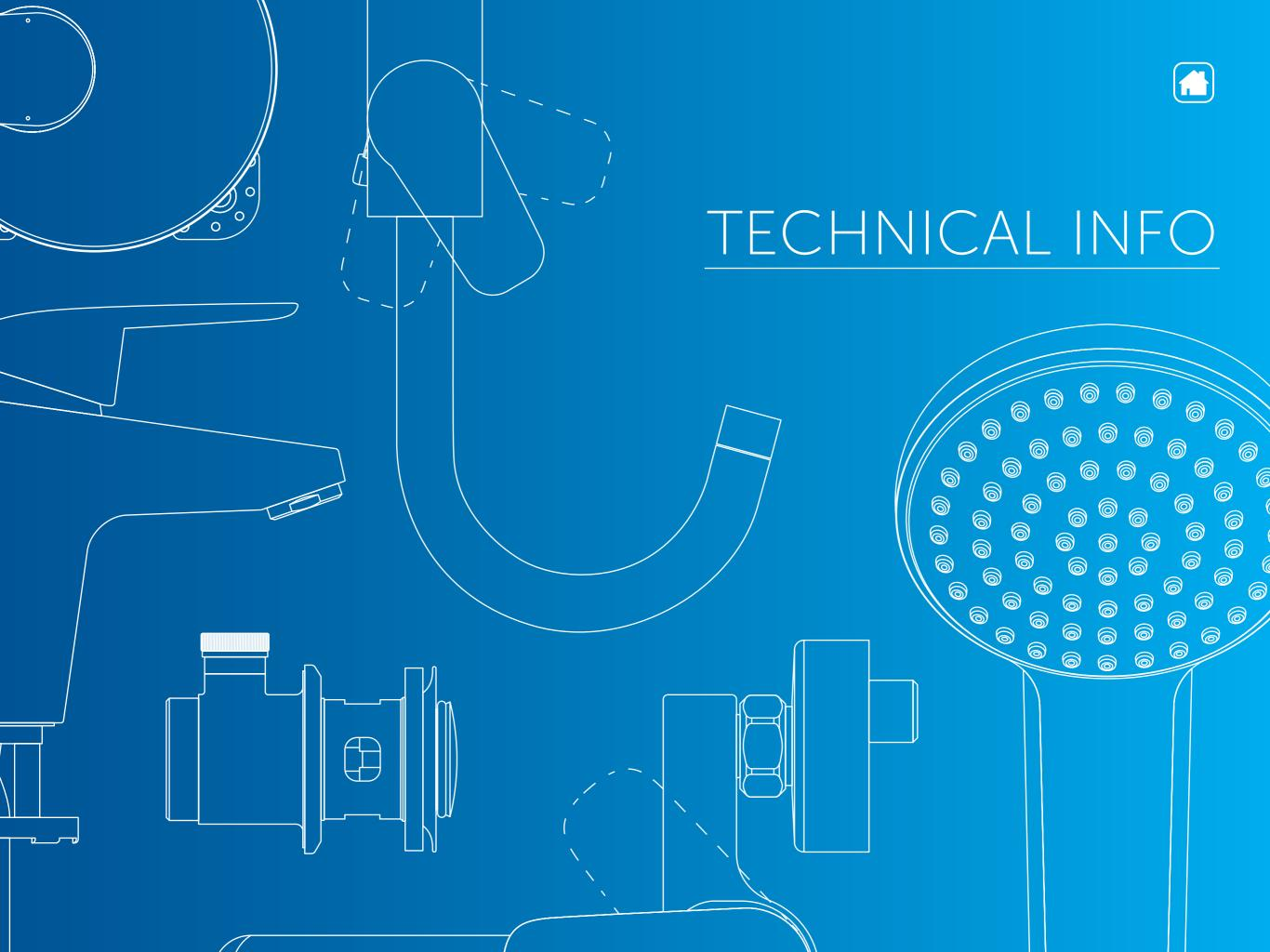
The Ceraflex® range also comes with Ideal Standard's own BlueStart® technology that saves energy by reducing hot water wastage. You can set it so only cold water comes out when the tap is opened in the centre position – the one users start with.

We've improved temperature consistency as well, both upwards and downwards and when opening/closing taps to increase/decrease water flow. And you can regulate temperature with more sensitivity now in the commonly used 'comfort zone' between 34 and 42 degrees.











Basin mixer with pop-up waste



Model	Price HT €	Ref
Basin mixer	xx	B1707AA

- New cartridge 40mm HWTC
- FLEX HOSE G3/8 PEX
- Slim Aerator 5l/min
- Plastic pop-up waste 11/4"
- EasyFix system
- Plastic pop-up waste
- Supplied with flexible hoses
- Temperature limit stop (Preset option available)

Basin mixer with pop-up waste



Model	Price HT €	Ref
Basin mixer	XX	B1708AA

- New cartridge 40mm HWTC
- FLEX HOSE G3/8 PEX
- Slim Aerator 5l/min
- Brass pop-up drain 11/4"
- EasyFix system
- Metal pop-up waste
- Supplied with flexible hoses
- Temperature limit stop (Preset option available)

Basin mixer with chain



Model	Price HT €	Ref
Basin mixer	XX	B1709AA

- New cartridge 40mm HWTC
- FLEX HOSE G3/8 PEX
- Slim Aerator 5l/min
- Chain
- EasyFix system
- Supplied with flexible hoses
- Temperature limit stop (Preset option available)

Basin mixer without pop-up waste



Model	Price HT €	Ref
Basin mixer	XX	B1710AA

- New cartridge 40mm HWTC
- FLEX HOSE G3/8 PEX
- Slim Aerator 5l/min
- EasyFix system
- Supplied with flexible hoses
- Temperature limit stop (Preset option available)

TECHNICAL **SPECIFICATIONS**





Swivel spout





Water flow regulator BlueStart®

technology









ECO flow

technology

connectors

Temperature

regulator

CLICK

Flexible

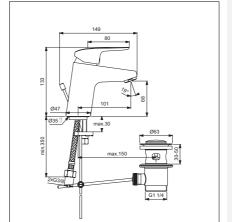




Click to download CAD

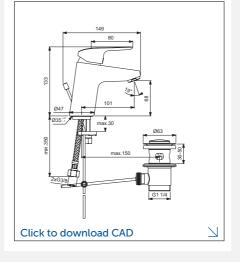




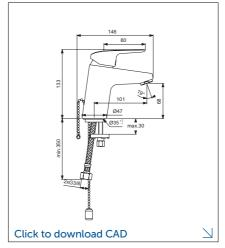


 \bigvee

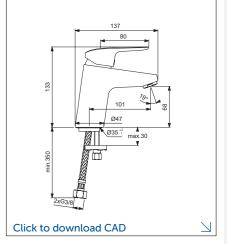
















Basin mixer with pop-up waste & BlueStart® technology



Model	Price HT €	Ref
Basin mixer	XX	B1711AA

- BlueStart® technology
- New cartridge 40mm HWTC
- FLEX HOSE G3/8 PEX
- Slim Aerator 5l/min
- Brass pop-up drain 11/4"
- EasyFix system
- Metal pop-up waste
- Supplied with flexible hoses
- Temperature limit stop (Preset option available)

Basin mixer grande with pop-up waste



-10000	1110011110	1101
Model	Price HT €	Ref

- New cartridge 40mm HWTC
- FLEX HOSE G3/8 PEX
- Slim Aerator 5l/min
- Plastic pop-up waste 11/4"
- EasyFix system
- Supplied with flexible hoses
- Temperature limit stop (Preset option available)

Basin mixer grande with pop-up waste



Model	Price HT €	Ref
Basin mixer grande	xx	B1713AA

- New cartridge 40mm HWTC
- FLEX HOSE G3/8 PEX
- Slim Aerator 5l/min
- EasyFix system
- Metal pop-up waste
- Supplied with flexible hoses
- Temperature limit stop (Preset option available)

Basin mixer grande without pop-up waste



Model	Price HT €	Ref
Basin mixer grande	XX	B1714AA

- New cartridge 40mm HWTC
- FLEX HOSE G3/8 PEX
- Slim Aerator 5l/min
- EasyFix system
- Supplied with flexible hoses
- Temperature limit stop (Preset option available)

TECHNICAL SPECIFICATIONS



EasyFix

Swivel spout





Water flow regulator



BlueStart® technology







ECO flow

technology

connectors

Temperature

regulator

CLICK

Flexible



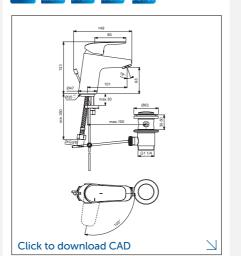




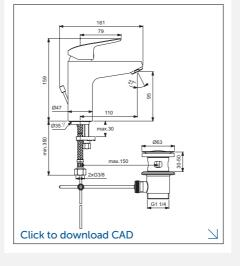




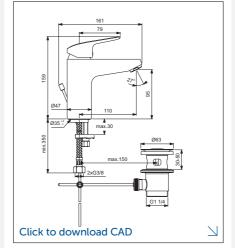


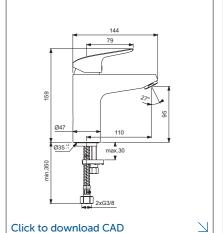
















Basin mixer grande with pop-up waste & BlueStart® technology



Model	Price HT €	Ref
Basin mixer	хх	B1715AA

- BlueStart® technology
- New cartridge 40mm HWTC
- FLEX HOSE G3/8 PEX
- Slim Aerator 5l/min
- Brass pop-up drain 11/4"
- EasyFix system

TECHNICAL

Swivel spout

EasyFix

system

EasyBox

installation

Water flow

regulator

BlueStart®

technology

SPECIFICATIONS

ECO flow

technology

connectors

Temperature

Water saving

regulator

CLICK

Flexible

SAFETY limit stop

- Metal pop-up waste
- Supplied with flexible hoses
- Temperature limit stop (Preset option available)

Basin mixer with pop-up waste & tubular spout



Model	Price HT €	Ref
Basin mixer with tubular spout	XX	B1716AA

- Tubular spout 25mm (Rotation limited to 120°)
- New cartridge 40mm HWTC
- CLICK technology
- FLEX HOSE G3/8 PEX
- Aerator Perlator
- Brass pop-up drain 11/4"
- EasyFix system
- Metal pop-up waste
- Supplied with flexible hoses
- Temperature limit stop (Preset option available)

Basin mixer wall-mounted



Model	Price HT €	Ref
Basin mixer	XX	B1717AA

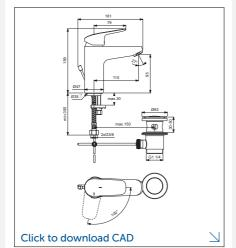
- Tub spout
- New cartridge 40mm HWTC
- CLICK technology
- Aerator Perlator
- S-connectors and cylindrical escutcheons
- Temperature limit stop (Preset option available)


Bidet mixer with pop-up waste



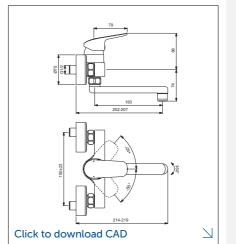
Model	Price HT €	Ref
Bidet mixer	XX	B1718AA

- New cartridge 40mm HWTC
- CLICK technology
- FLEX HOSE G3/8 PEX
- Aerator Perlator M24X1
- Brass pop-up drain 11/4"
- EasyFix system
- Metal pop-up waste
- Supplied with flexible hoses
- Temperature limit stop (Preset option available)

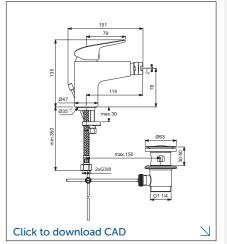












Install

Shower mixer wall-mounted



Model	Price HT €	Ref
Shower mixer	хх	B1719AA

- New cartridge 40mm HWTC
- CLICK technology
- EasyFix system
- S-connectors and cylindrical escutcheons
- Check Valve
- Temperature limit stop (Preset option available)

Shower mixer wall-mounted



Model	Price HT €	Ref
Shower mixer wall-mounted	XX	B1720AA

- New cartridge 40mm HWTC
- CLICK technology
- EasyFix system
- S-connectors and cylindrical escutcheons
- Check Valve
- Temperature limit stop (Preset option available)

Shower mixer built-in Kit 2 wall-mounted EasyBox



Model	Price HT €	Ref
Shower mixer built-in	xx	A6724AA

- Cartridge 47mm HWTC
- Escutcheon for built-in shower
- EasyBox installation

Shower mixer built-in Kit 1 + Kit 2 wall-mounted



Model	Price HT €	Ref
Shower mixer rim-mounted	xx	A6757AA

- Cartridge 47mm HWTC
- Escutcheon for built-in shower

TECHNICAL **SPECIFICATIONS**



EasyFix

system





Water flow regulator



BlueStart® technology





ECO flow

technology

connectors

regulator

CLICK

Flexible

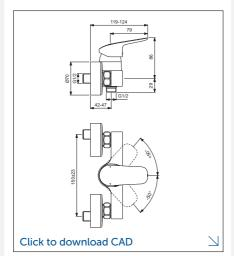




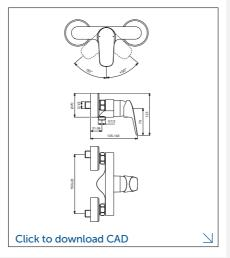




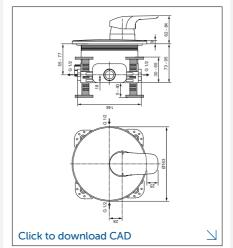


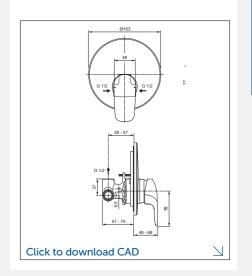












+



Bath & shower mixer built-in Kit 2 wall-mounted EasyBox



Model	Price HT €	Ref
Bath & Shower mixer built-in-kit	xx	A6725AA

- Cartridge 47mm HWTC
- Diverter with pull knob (metal)
- Escutcheon for built-in Shower
- EasyBox installation

Bath & shower mixer built-in Kit 1 + Kit 2 wall-mounted



Model	Price HT €	Ref
Bath & shower mixer rim- mounted	XX	A6758AA

- Cartridge 47mm HWTC
- Escutcheon for built-in shower

Bath & shower mixer wall-mounted



Model	Price HT €	Ref
Bath & shower mixer wall-mounted	хх	B1721AA

- New cartridge 40mm HWTC
- CLICK technology
- EasyFix system
- AUTOMATIC DIVERTER NIKLES
- Pull knob
- S-connectors and cylindrical escutcheons
- Check Valve
- Temperature limit stop (Preset option available)

Bath & shower mixer wall-mounted



(integrated in the body) New cartridge 40mm HWTC

• New BSH body for ceramics

- CLICK technology

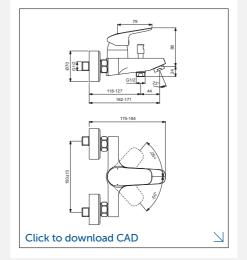
diverter application

- EasyFix system
- Plastic grey cap on the lever
- Diverter cartridge gear D25-5- B952054NU (integrated in the body)
- Handle diverter sirius new zamak,chrome-B908566AA
- S-connection complete concept 100-B950821AA
- Temperature limit stop (Preset option available)
- Ceramic diverter



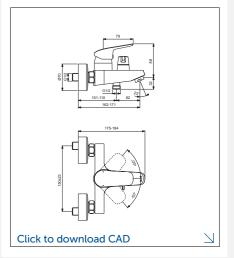












TECHNICAL **SPECIFICATIONS**



EasyFix

Swivel spout





Water flow regulator



BlueStart® technology









ECO flow

technology

connectors

Temperature

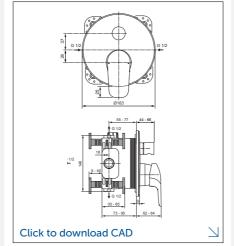
regulator

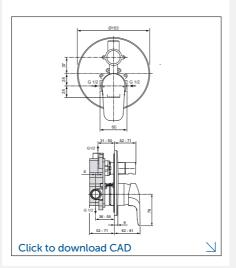
CLICK

Flexible

limit stop







Bath & shower mixer wall-mounted



Model	Price HT €	Ref

Bath & shower mixed with set

TECHNICAL

Swivel spout

EasyFix

system

EasyBox

installation

Water flow

regulator

BlueStart®

technology

SPECIFICATIONS

ECO flow

technology

connectors

Temperature

Water saving

limit stop

regulator

CLICK

Flexible

B1722AA

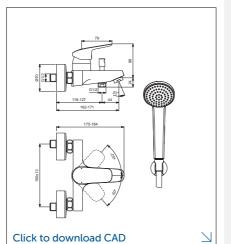
- New cartridge 40mm HWTC
- CLICK technology
- EasyFix system
- · Automatic diverter
- Pull knob Active
- S-connectors and cylindrical escutcheons
- Check Valve
- Wall hook for hand shower
- Handspray Idealrain 80mm with waterflow 8L/min
- Shower metal hose G1/2-3°-G1/2X1500
- Temperature limit stop (Preset option available)











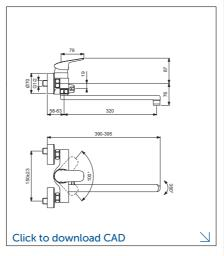
Bath & shower mixer wall-mounted



Model	Price HT €	Ref
Bath & shower mixer exposed	xx	B1741AA

- New BSH/BSN body for ceramics diverter application (integrated in the body)
- New cartridge 40mm HWTC
- CLICK technology
- EasyFix system
- Plastic grey cap on the lever
- DIVERTER CARTRIDGE GEAR D25-5- B952054NU integrated in the body
- Handle diverter sirius new zamak, chrome-B908566AA
- Tubular spout for sink 320mmcompl, chrome-B950537AA
- S-connection complete concept 100-B950821AA
- Ceramic diverter





Kitchen mixer with high tubular spout



Model	Price HT €	Ref
Kitchen mixer	XX	B1727AA

- Tubular Soldered spout
- New cartridge 40mm HWTC
- CLICK technology
- FLEX HOSE G3/8
- Aerator Perlator
- EasyFix system
- Supplied with flexible hoses
- Temperature limit stop (Preset option available)

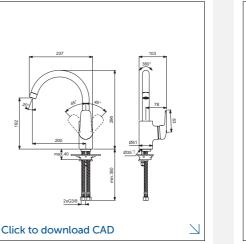
Kitchen mixer wall-mounted

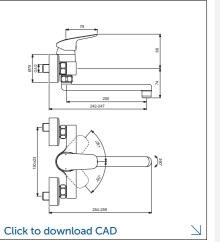


Model	Price HT €	Ref
Kitchen mixer	XX	B1730AA

- Tubular Soldered spout
- New cartridge 40mm HWTC
- CLICK technology
- FLEX HOSE G3/8
- Aerator Perlator
- EasyFix system
- Supplied with flexible hoses
- Temperature limit stop (Preset option available)







WARRANTY

Our confidence in the quality and reliability of Ideal Standard products enables us to guarantee many of them for a lifetime.

Our guarantee is offered on all products that have been used in the manner for which they were intended, and does not apply to any products that have been misused or abused in any way. Products must be installed and cared for in line with our fixing instructions and local water byelaws. In the unlikely event the product fails within the guarantee period, we offer a free replacement or replacement part (or nearest equivalent). Liability is limited to individual products and does not cover consequential loss or damage on installation.

- When your bathroom has been satisfactorily installed and is working well, please ensure you register your guarantee.
- The guarantee is transferable "it applies to the product not the purchaser" provided guarantee registration details are passed on to the new owner.
- You can register for guarantees on a bathroom bought on your behalf by a plumber or builder.







For further information or comments on any of the Ceraflex® range or any Ideal Standard products please contact:

Ideal Standard International NV Corporate Village – Gent Building Da Vincilaan 2 B-1935 Zaventem Belgium

Tel: 1234567890 Fax: 1234567890

www.idealstandard.com



